### ANNEX IV

Template periodic disclosure for the financial products referred to in Article 8, paragraphs 1, 2 and 2a, of Regulation (EU) 2019/2088 and Article 6, first paragraph, of Regulation (EU) 2020/852

**Product name:** PHARUS SICAV – MEDICAL INNOVATION **Legal entity identifier:** 2221001XBCEZX0P1WC88

### **Environmental and/or social characteristics**

Did this financial product have a sustainable investment objective? Yes It made **sustainable** It promoted Environmental/Social (E/S) Х characteristics and investments with an while it did not have as its objective a environmental objective: \_\_\_% sustainable investment, it had a proportion of in economic activities that 92.74% of sustainable investments qualify as environmentally sustainable under the EU with an environmental objective in economic activities that qualify as environmentally Taxonomy sustainable under the EU Taxonomy in economic activities that do with an environmental objective in not qualify as environmentally economic activities that do not qualify as sustainable under the EU environmentally sustainable under the EU Taxonomy Taxonomy with a social objective Χ It made sustainable investments It promoted E/S characteristics, but **did not** with a social objective: \_\_\_% make any sustainable investments

Sustainable investment means an investment in an economic activity that contributes to an environmental or social objective, provided that the investment does not significantly harm any environmental or social objective and that the investee companies follow good governance practices.

The **EU Taxonomy** is a classification system laid down in Regulation (EU) 2020/852, establishing a list of environmentally sustainable economic activities. That Regulation does not include a list of socially sustainable economic activities. Sustainable investments with an environmental objective might be aligned with the

Taxonomy or not.



# To what extent were the environmental and/or social characteristics promoted by this financial product met?

Sustainability indicators used to measure the attainment of each of the social and environmental characteristics promoted by the financial product confirmed that the environmental and/or social characteristics have been fully met.

### The **Sustainability indicators** are:

ESG ratings, that are defined relying on industry leading data providers.
 The Portfolio average ESG RATING cannot fall below average (or ESG Rating B) in a scale from high+ to low-.

2. The compliance of the target investments to exclusion criteria related to social characteristics promoted by the financial product. The exclusion criteria applied to the investment universe are aimed to exclude companies (1) involved in controversial weapons production (in details are excluded companies involved in production of antipersonnel mines, production of cluster weapons, production of depleted uranium, production of white phosphorus, whose revenues deriving from the production of biological and chemical weapons are higher than 5%, whose revenues deriving from the production of nuclear weapons are higher than 5%), (2) whose revenues deriving from the tobacco production is higher than 5%; (3) whose revenues deriving from adult entertainment sector is higher than 5%; (4) whose revenues deriving from gambling sector is higher than 5%; (5) which do not respect the principles of United Nation Global Pact.

### Sustainable Investments:

Investments that comply with the exclusion criteria and that have a strong ESG Rating are considered Sustainable Investments and should be at least 80% of the whole Portfolio. Considering exclusion criteria are related to social characteristics promoted by the financial product, the 100% of the Sustainable Investments should be Social Investments, which means that at least 80% of the Portfolio's net asset value should be Sustainable Social Investments.

- How did the sustainability indicators perform?
  - 1. ESG RATING INDICATOR: PORTFOLIO AVERAGE ESG RATING: A
  - 2. **EXCLUDING CRITERIA INDICATOR:** Securities not compliant to the excluding criteria: 0% of the Portfolio's net asset value
  - Sustainable Investments: 92.74% of the Portfolio's net asset value
     3.1. Sustainable Social Investments: 92.74% of the Portfolio's net asset value
- ...and compared to previous periods?

### INDICATORS AS OF 29.12.2023:

- 1. **ESG RATING INDICATOR:** PORTFOLIO AVERAGE ESG RATING: A
- 2. **EXCLUDING CRITERIA INDICATOR:** 0% SECURITIES NOT COMPLAINT TO THE EXCLUDING CRITERIA
- 3. **Sustainable Investments**: 98.29% of the Portfolio's net asset value **3.1. Sustainable Social Investments**: 98.29% of the Portfolio's net asset value
- What were the objectives of the sustainable investments that the financial product partially made and how did the sustainable investment contribute to such objectives?

The objectives of the sustainable investments that the financial product partially intends to make is to promote peaceful, just and inclusive societies, avoiding the exposure to such companies involved in controversial weapons production, tobacco production, adult entertainment, gambling sector, violation of United Nation Global Pact, as per the internal ESG policy defined. The investments of the financial product

Sustainability indicators measure how the environmental or social characteristics promoted by the financial product are attained.

will be limited to issuers evidencing a strong Sustainability rating and which follow good governance practices as defined below.

How did the sustainable investments that the financial product partially made not cause significant harm to any environmental or social sustainable investment objective?

The sustainable investments that the financial product partially intends to make not cause significant harm to any social sustainable investment objective as the product cannot invest in companies involved in the abovementioned activities according to the analysis and monitoring of PAI.

How were the indicators for adverse impacts on sustainability factors taken into account?

The PAI are monitored with the close support of an ESG advisor that provides the financial product with a complete report on a quarterly basis with all the information regarding the invested companies and their characteristics. Furthermore, PAI number 10 and 14 are included in the excluding criteria and therefore integrated into the investment strategy of the financial product.

Description of PAI	Number of indicator (Table 1)
Violations of UN Global Compact principles and Organisation for Economic Cooperation and Development (OECD) Guidelines for Multinational Enterprises	10
Exposure to controversial weapons (anti- personnel mines, cluster munitions, chemical weapons and biological weapons)	14

Were sustainable investments aligned with the OECD Guidelines for Multinational Enterprises and the UN Guiding Principles on Business and Human Rights? Details:

YES, compliance to exclusion criteria also considers the respect/alignment with the OECD and the UNGC.

0% of the financial product is not compliant with UNGC and OECD principles.

The EU Taxonomy sets out a "do not significant harm" principle by which Taxonomy-aligned investments should not significantly harm EU Taxonomy objectives and is accompanied by specific Union criteria.

The "do no significant harm" principle applies only to those investments underlying the financial product that take into account the EU criteria for environmentally sustainable economic activities. The investments underlying the remaining portion of this financial product do not take into account the EU criteria for environmentally sustainable economic activities.

Any other sustainable investments must also not significantly harm any environmental or social objectives.

Principal adverse impacts are the most significant negative impacts of investment decisions on sustainability factors relating to environmental, social and employee matters, respect for human rights, anticorruption and antibribery matters.



## How did this financial product consider principal adverse impacts on sustainability factors?

This financial product monitors PAI with the support of an ESG Advisors that produces, on a quarterly basis, a complete report that illustrates the PAI and the results for the Portfolio. Data are collected from and external info provider and subsequently processed to obtain the Portfolio analysis that takes into account all the constituents and their impact on the PAI in order to have a complete picture of the situation.

Furthermore, PAI number 10 and 14 are included in the excluding criteria and therefore integrated into the investment strategy of the financial product.

Description of PAI	Number of indicator (Table 1)	Effect (average of the four Quarters End of 2023)	Effect (average of the four Quarters End of 2024)
Violations of UN Global Compact principles and Organisation for Economic Cooperation and Development (OECD) Guidelines for Multinational Enterprises	10	O,00% Share of Investments in investee companies that have been involved in violations of the UNGC principles for OECD Guidelines for Multinational Enterprises Sum of companies' weight that have been involved in violations of the UNGC principles for OECD Guidelines for Multinational Enterprises	O,00% Share of Investments in investee companies that have been involved in violations of the UNGC principles for OECD Guidelines for Multinational Enterprises  Sum of companies' weight that have been involved in violations of the UNGC principles for OECD Guidelines for Multinational Enterprises
Exposure to controversial weapons (anti-personnel mines, cluster munitions, chemical weapons and biological weapons)	14	0,00% % Share of investments in investee companies involved in the manufacture or selling of controversial weapons Sum of companies' weight companies involved in the manufacture or selling of controversial weapons.	0,00% % Share of investments in investee companies involved in the manufacture or selling of controversial weapons  Sum of companies' weight companies involved in the manufacture or selling of controversial weapons.



### What were the top investments of this financial product?

The top investments and their percentage weights have been determined by computing the average of market values at each quarters' end for the whole duration of the reference period.

Largest investments	Sector	% Assets	Country

CASH		7.23	
MERCK & CO. INC.	Health Care	4.12	US
BAXTER INTERNATIONAL INC	Health Care	3.70	US
PFIZER INC	Health Care	3.70	US
GSK PLC	Health Care	3.60	GB
CIGNA CORP	Health Care	3.56	US
GE HEALTHCARE TECHNOLOGY	Health Care	3.33	US
EDWARDS LIFESCIENCES CORP	Health Care	3.21	US
AMGEN INC	Health Care	3.15	US
BECTON DICKINSON AND CO	Health Care	2.94	US
JOHNSON & JOHNSON	Health Care	2.91	US
BIOGEN INC	Health Care	2.85	US
GILEAD SCIENCES INC	Health Care	2.82	US
THERMO FISHER SCIENTIFIC INC	Health Care	2.82	US
CENTENE CORP	Health Care	2.79	US

The list includes the investments constituting the greatest proportion of investments of the financial product during the reference period which is: 29/12/2023 - 31/12/2024



Asset allocation describes the share of investments in specific assets.

### What was the proportion of sustainability-related investments?

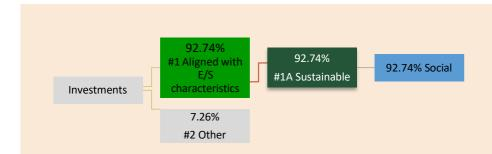
Sustainable investments represent the 98.29% of the Portfolio's net asset value

### What was the asset allocation?

Eligible investments are those securities which are compliant with including criteria and are not in breach with excluding criteria set out on the applicable ESG policy. #1 Investments aligned with E/S characteristic

#2 other assets: cash, derivatives and securities without ESG rating or with a weak ESG rating.

#1A Sustainable investment are investments in securities whose rating is considered acceptable and which comply with the exclusion criteria set out in the ESG policy applicable.



**#1** Aligned with E/S characteristics includes the investments of the financial product used to attain the environmental or social characteristics promoted by the financial product.

**#20ther** includes the remaining investments of the financial product which are neither aligned with the environmental or social characteristics, nor are qualified as sustainable investments.

The category **#1 Aligned with E/S characteristics** covers:

- The sub-category **#1A Sustainable** covers environmentally and socially sustainable investments.

### In which economic sectors were the investments made?

Sector: Health Care

Sub Sector: Health Care Equipment, Pharmaceuticals, Biotechnology



To what extent were the sustainable investments with an environmental objective aligned with the EU Taxonomy?

0% of Portfolio's net asset value.

To comply with the EU Taxonomy, the criteria for fossil gas include limitations on emissions and switching to fully renewable power or low-carbon fuels by the end of 2035. For nuclear energy, the criteria include comprehensive safety and waste management rules.

# **Enabling activities** directly enable other activities to


other activities to make a substantial contribution to an environmental objective.

# Transitional activities are activities for which low-carbon alternatives are not yet available and among others have greenhouse gas emission levels corresponding to the best performance.

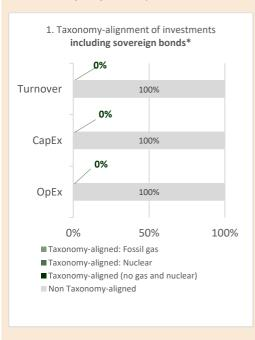
Taxonomy-aligned activities are expressed as a share of:


- turnover
   reflecting the
   share of revenue
   from green
   activities of
   investee
   companies.
- capital
  expenditure
  (CapEx) showing
  the green
  investments made
  by investee
  companies, e.g.
  for a transition to
  a green economy.
- operational expenditure (OpEx) reflecting green operational activities of investee companies.

Did the financial product invest in fossil gas and/or nuclear energy related activities complying with the EU Taxonomy<sup>1</sup>?



The graphs below show in green the percentage of investments that were aligned with the EU Taxonomy. As there is no appropriate methodology to determine the taxonomy-alignment of sovereign bonds\*, the first graph shows the Taxonomy alignment in relation to all the investments of the financial product including sovereign bonds, while the second graph shows the Taxonomy alignment only in relation to the investments of the financial product other than sovereign bonds.





- \* For the purpose of these graphs, 'sovereign bonds' consist of all sovereign exposures.
- What was the share of investments made in transitional and enabling activities?
   0% of Portfolio's net asset value is invested in transitional and enabling Activities
- How did the percentage of investments that were aligned with the EU Taxonomy compare with previous reference periods?

N/A

<sup>&</sup>lt;sup>1</sup> Fossil gas and/or nuclear related activities will only comply with the EU Taxonomy where they contribute to limiting climate change ("climate change mitigation") and do not significantly harm any EU Taxonomy objective - see explanatory note in the left hand margin. The full criteria for fossil gas and nuclear energy economic activities that comply with the EU Taxonomy are laid down in Commission Delegated Regulation (EU) 2022/1214.





What was the share of sustainable investments with an environmental objective not aligned with the EU Taxonomy?

N/A



What was the share of socially sustainable investments?

The share of socially sustainable investments is 92.74% of the Portfolio's net asset value



What investments were included under "other", what was their purpose and were there any minimum environmental or social safeguards?

Under "#2 Other" are included cash, derivatives, bonds and equities which do not have any ESG rating or with a weak ESG rating. The financial product aims to limit the exposure to this category to maximum 20% of its assets. The investments of the financial product will be limited to issuers evidencing a strong Sustainability rating and which follow good governance practices.

The share of #2 Other is 7.26% of the Portfolio's net asset value



What actions have been taken to meet the environmental and/or social characteristics during the reference period?

To meet the social characteristics during the reference period, the asset manager has selected an eligible asset universe of sustainable securities that considers, for a minimum of 80% of the whole Portfolio, only securities that comply with exclusion criteria; considering these criteria are based on social characteristics (as the involvement in controversial weapons production, % of revenue coming from tobacco production, adult entertainment sector, gambling sector, and violation of United Nations Global Compact), thanks to the asset universe implemented, the social characteristics are always taken into account.

Compliance with exclusion criteria is regularly checked by the asset manager to ensure the financial product constantly meets the defined social characteristics.



How did this financial product perform compared to the reference benchmark?

There is no specific index designated as a reference benchmark.

How does the reference benchmark differ from a broad market index?
N/A

How did this financial product perform with regard to the sustainability indicators to determine the alignment of the reference benchmark with the environmental or social characteristics promoted?

N/A

Reference benchmarks are indexes to measure whether the financial product attains the environmental or social characteristics that they promote.

How did this financial product perform with regard to the sustainability indicators
to determine the alignment of the reference benchmark with the environmental or
social characteristics promoted?

N/A

- How did this financial product perform compared with the reference benchmark?
  N/A
- How did this financial product perform compared with the broad market index?
  N/A